MOBILITY

SERIES

VRLA DEEP CYCLE







VRLA Batteries - Deep Cycle Series





VRLA Deep Cycle

Outstanding Features:

Designed specifically for use with Electric Mobility vehicles for the Disabled including Mobility Scooters, Power Chairs, Stair Lifts and others. Whatever size, make or model of your vehicle, we should have a battery to do the job! Other applications include Solar PV Systems, Marine and Leisure, Golf Trolleys, Medical Devices, Electric Tools and more!

These batteries are genuine Deep Cycle with very heavy non porous battery plates designed to withstand major repeated discharging and charging cycles in operation and offering exceptional long life under this type of continued use.

- VRLA Valve Regulated Sealed Lead Acid Premium Deep Cycle
- AGM Non spillable construction prevents electrolyte leakage
- Oxygen recombination technology for maintenance free operation
- ABS Containers and covers for strength and durability
- Safety valve to prevent the possibility of explosion
- Heavy duty non porous plates for exceptional Discharge recovery under repeated cycles and very long service life.
- Proven technology with high performance
- Manufactured to OE specification
- Fully guaranteed

VRLA DC Series applications:

Electric Mobility Scooters

Powered Wheelchairs

Electric Golf Trolleys

Solar Photo Voltaic Systems

Medical Devices

Electric Tools

Stair Lifts

Lawn Mowers

Security systems

Fire Systems

Emergency Lighting







ISO9001:2008

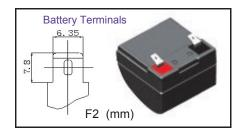
ISO14001:2004

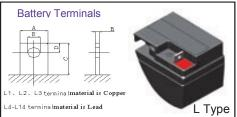


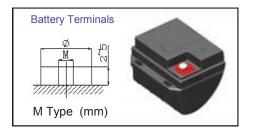
Designed for Electric Mobility Vehicles!

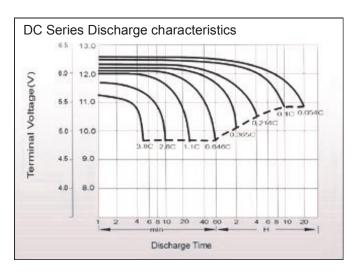


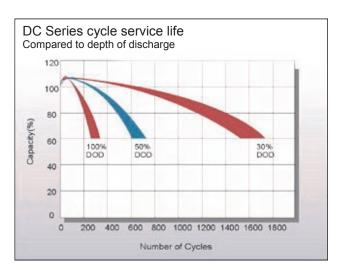












	DEEP CYCLE		Nominal	20 Hr Rate	Dimensions (mm)			Total	Weight	Terminal
	VRLA		Voltage (V)	Capacity (aH)	Length	Width	Height	Height	(Kg)	connector
	B12-120DC		12V	12	151.0	98.0	93.0	101.0	3.7	F2 (0.187)
	B12-120DC		12V 12V	18	182.0	77.0	167.0	167.0	5.85	L Type
ď	B12-200DC		12V	20	182.0	77.0	167.0	167.0	6.0	L Type
ģ	B12-270DC		12V	27	166.0	175.0	125.0	125.0	8.12	L Type
3	B12-330DC		12V	33	195.0	130.0	155.0	165.0	11.0	L Type
٩	B12-350DC		12V	35	195.0	130.0	155.0	165.0	11.2	L Type
	B12-400DC		12V	40	197.0	165.0	170.0	173.0	13.0	M type
	B12-550DC		12V	55	228.0	138.0	209.0	214.0	17.2	M type
2	B12-750DC		12V	75	260.0		211.0	215.0	23.0	M type
ŝ	B12-800DC		12V	80	260.0	169.0	211.0	215.0	23.2	M type
			15-1 M	1	1 965		1	2007		
		d			1 100		4	75000	3	1111



KINETIX Batteries

Unit 2A Townley Park
Hanson St.
Middleton
Manchester
M24 2UF

TEL: 0161 654 9595 FAX: 0161 654 9596

E-MAIL: sales@ kinetic-security.co.uk

www.kinetic-group.co.uk

